

Front View

Rear View

P67-C5311 CMOS 16.2 MP

GigE Vision® with Power over Ethernet (PoE)

Imperx: C5311

The P67-C5311 provides the same robust camera design as the POE-C5311 with an IP67 enclosure. The P67-C5311 camera features the Sony Pregius S™ IMX542 Global Shutter CMOS sensor with a native resolution of 5328 x 3040 in a 1.1" optical format delivering up to 7.4 frames per second with GigE Vision® Power over Ethernet (PoE) output. The Pregius S technology uses a stacked back-illuminated pixel structure offering reduced pixel size, increased peak quantum efficiency, and improved sensitivity with fast lenses. Imperx puts you in control by providing the user the ability to set the camera up very easily. Using the simple Gen<I>Cam™ compliant user interface, you can quickly apply image corrections to enhance recognition or quality. The C5311's flexibility, outstanding sensitivity, image quality, and speed make it suitable for a broad range of diverse and demanding applications. By combining the powerful Imperx camera control with an IP67 rated enclosure protecting the camera from dust, water and other contaminants, the P67-C5311 can be utilized in harsh environments.

Specifications

Pulse Generator

Yes, programmable

Feature	Description	Feature	Description
Output Interface	GigE Vision® with Power over Ethernet (PoE)	Data Corrections	2 LUTs pre-programmed with Gamma 0.45,
Resolution	5328 (H) x 3040 (V)		2 LUTs pre-programmed with Negative LUT Bad pixel correction (static), Flat field correction
Sensor	Sony Pregius S IMX542 CMOS Color/Mono	Lens Mount	C-Mount (default)
Sensor Format	14.6 mm (H) x 8.3 mm (V), 1.1" optical format	Supply Voltage Range	12 V DC (6 V – 30 V), 1.5 A inrush @ 12 V
Direct Cine	(16.8 mm diagonal)	Supply voltage Range	PoE (IEEE 802.3af / IEEE 802.3at)
Pixel Size Shutter	2.74 microns square	Power Consumption	Typical: 3.96 W @ 12 V; PoE: 5.95 W
	Global shutter (GS) 12-bit	Camera Current	Typical: 330 mA @ 12 V
Sensor Digitization Frame Rate	7.4 fps (8-bit), 3.7 fps (10-bit/12-bit unpacked),	Size - Width/Height/Length	48.5 mm (W) x 42.0 mm (H) x 61 mm (L)
Frame Rate	4.9 fps (10-bit/12-bit packed)		(without connectors and a lens tube)
Dynamic Range	71 dB	Lens Tube Dimensions	44 mm Lens tube:
Output Bit Depth	8, 10, 12-bit		-Inner diameter 44 mm -Outer diameter 50 mm
Analog/Digital Gain	Manual, Auto; 0 dB – 48 dB, 480 steps		-Length varies (see IP67 lens tubes spec sheet)
Digital Gain	1x (0 dB) to 4x (12 dB) with a precision of		64 mm Lens tube:
9	0.001x		-Inner diameter 64 mm
Black Level Offset	Manual (0 – 4095), Auto		-Outer diameter 70 mm -Length varies (see IP67 lens tubes spec sheet)
White Balance	Manual, Auto, Once, Off	Weight	196 g (without a lens tube)
Shutter Speed	57 μs to 16 s	Vibration, Shock	20G (20 – 200 Hz XYZ) / 100G
Exposure Control	Off, Manual, Auto, External	Environmental	-30 °C to +75 °C Operating (-40 °C to +85 °C
Regions of Interest (ROI)	2 ROI		tested), -40 °C to +85 °C Storage
Binning	1x1, 2x2 (Mono cameras only)	Humidity	10% to 90% non-condensing – for exposure
Sub-sampling	1x1, 2x2		longer than 30 minutes
Trigger Inputs	External, Pulse generator, Software		100% non-condensing – for exposure up to 30 minutes
Trigger Options	Edge, Pulse width, Trigger delay, Debounce, Trigger over Ethernet	MTBF	550,000 hours @ 50 °C (EST) (Telcordia SR-332)
Trigger Modes	Free run, Standard, Fast	Military Standard	MIL-STD-810G
External Inputs/Outputs	1 IN (OPTO) / 2 OUT (OPTO, TTL)	Regulatory	FCC Part 15 Class A, CE, RoHS, UKCA
Strobe Output	2 strobes, programmable position and duration		

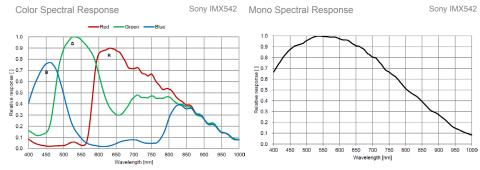


Imperx: C5311 Applications

The P67-C5311 incorporates a number of unique features tailored to reduce system complexity, maximize interface bandwidth, and expand the usable operational range.

Aerospace • Satellites • Surveillance • Ball Grid Array • Printed Circuit Board Inspection • Motion Analysis • Broadcast Television • Telepresence • Unmanned Aerial Vehicles • Machine Vision • Intelligent Traffic Systems • Aerial Imaging • Open Road Tolling Systems • Situational Awareness

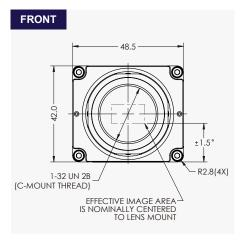
Absolute Quantum Efficiency

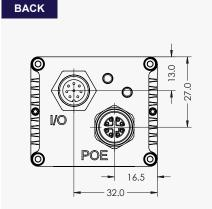



Gen<I>Cam Compliant Camera Configurator



Dimensions

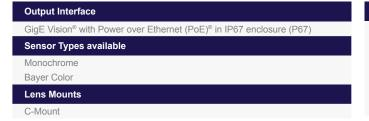






Ordering Information

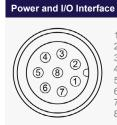
Please specify the camera model code and select an IP67 lens tube (see IP67 lens tubes spec sheet)



Accessories (Sold separately)

CBL-IO08-0001 - Cable, 8 pin I/O, BULGIN CONN to Pigtail, 2 m CBL-XRJ45-0002 - Cable, RJ45 to 8 position M12/Xcode (IP67 METZ CONN), 2 m CBL-XRJ45-0003 - Cable, RJ45 to 8 position M12/Xcode (IP67 METZ CONN), 3 m CBL-XRJ45-0005 - Cable, RJ45 to 8 position M12/Xcode (IP67 METZ CONN), 5 m CBL-XRJ45-0010 - Cable, RJ45 to 8 position M12/Xcode (IP67 METZ CONN), 10 m CBL-XRJ45-0015 - Cable, RJ45 to 8 position M12/Xcode (IP67 METZ CONN), 15 m CBL-XRJ45-0020 - Cable, RJ45 to 8 position M12/Xcode (IP67 METZ CONN), 20 m

Connectors



- Reserved
- +12V DC IN1 (OPTO)
- IN1/OUT1 RETURN
- **OUT2 RETURN**
- OUT1 (OPTO)
- +12V DC RETURN
- 8. OUT2 (TTL)

Connector: MACOM MMT361A315

1000BASE-T Ethernet Interface

3

4

5.

6.

8. TD2+



Cable Wires: White/Orange TD0-Orange TD1+ White/Green TD1-Green TD3+ White/Brown TD3-Brown TD2-

White/Blue Blue







Connector: BULGIN PXMBNI12RPM08APCM12

Rev: p67 c5311 r1 2023

Quality Management System ISO 9001:2015 Registered Environmental Management System ISO 14001:2015 Registered DDTC Registered (Directorate of Defense Trade Controls, US Department of State) IMPERX 6421 Congress Ave., Boca Raton, FL 33487, USA Tel: +1-561-989-0006. Email: sales@imperx.com

WWW IMPERX COM

Technical data has been fully checked, but accuracy of printed matter is not guaranteed. Subject to change without notice. Copyright 2023.